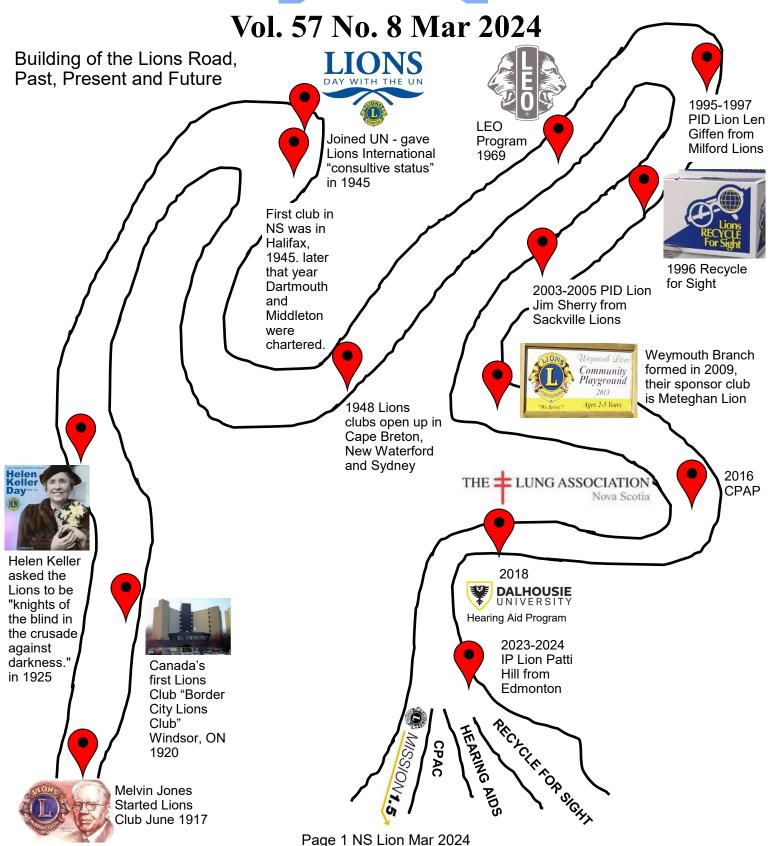


Lions Club International District N2 Nova Scotia Canada



THE NOVA SCOTIA LION



"In Memory of Deceased Lion's District N2" 2023-2024

Kingston Lions Club Lion Dan Praught Lion Tom Bondy

Lawrencetown & District Lions Club Lion John Greenlaw Lion Ann Caldwell

Spryfield Lion Club Lion Francis MacArthur Lion Bill Slade

Meteghan Lions Club Lion Delina Comeau

Lake Echo and Area Charter Member Lion Donnie King

Pictou and Area Lion Cyril Horne

Aylesford Lions Club Lion Judson Corkum

Bridgetown Lions Club Lion Alnoor Rajan

New Waterford Lions Club Lion Joe Lynk

Milford Lions Club Lion Ben Vermeulen Lion Art West Lion Jack Cornish

Cole Harbour 1st VDG Karen LaVigne

Weymouth Branch Lion Raymond Hupman Middleton & District Lions Lion Frank Hogg

Amherst Lions Club Lion Waylon Fisher

Eastern Passage/Cow Bay Lion Aubrey Davis

Kentville Lions Club Lion Madeline Murray

Wolfville Lion (Willy) William Archibald Morine

Berwick
Lion Allison Fisher
Lion Dick Pottie

Riverport Lion George Locke Lion Ron Burgess

Parrsboro Lion Lyle Yorke

Lake Echo Lady Lioness Lioness Lisa Fraser

Sackville Lions Club Lion Harold Campbell PDG Ralph Williams

Bridgewater Lion Al Sullivan Lion Carolee Richardson

| <u>In This Issue</u> | | | | | | |
|-----------------------------------|----|--|--|--|--|--|
| Bedford | 3 | | | | | |
| Yarmouth | 4 | | | | | |
| Middleton, Annp Roy & Barrington | 5 | | | | | |
| Meteghan | 6 | | | | | |
| Kingston and Sackville | 7 | | | | | |
| Amherst | 8 | | | | | |
| Hantsport & Sheet Harbour | 9 | | | | | |
| Best Club Points for March | 10 | | | | | |
| March Points and Canning | 11 | | | | | |
| Hubbards | 12 | | | | | |
| From DAR reports | 14 | | | | | |
| From DAR reports & Advertisements | 15 | | | | | |



The Nova Scotia Lion

DISTRICT GOVERNOR

Joyce Gero 25 - 340 Lower Truro Road Truro, NS B2N 1B1 902-895-0355 (h) 902-899-5757 (c) gerojoyce52@gmail.com

CABINET SECRETARY/ TREASURER

PDG Frank Hartman 211 - 24 Harbourside Dr. Wolfville, NS B4P 2C1 902-697-2472 cstdistrictn2@gmail.com

EDITOR/ADVERTISMENT

Lion Tami Maillet 20 Haley Road Yarmouth, NS B5A 5H4 902-840-1954 tami ram@yahoo.com

Dartmouth



2VDG Lion Kim inducted a new Baby Lion at the Dartmouth Lions Club. Welcome Baby Lion Beth.



Bedford

New Lions Colton and Kelli inducted by New Zone Chair Dale from Sackville WOW and WELCOME



Lions Jamie and Roxanne receive their Food Handlers Certificates from President Lion John. They join Lions Butch, Gerard, and John. CONGRATULATIONS!

Get ready for the Lion Portal

Key dates:

15 April - 13 May invitations to access the new Lion Portal via email on a rolling basis to existing Lion Account users.

13 May and beyond all visitors attempting to access the previous digital tools will be automatically redirected to the new portal.

A Touching love story

A 60 year old woman was arrested for shoplifting. When she went before the Judge, he asked her, "What did you do?" "Steal," she replied, "I stole a can of peaches."

The Judge then asked her why she had stolen the can of peaches, and she replied that she was hungry.

The Judge then asked her, how many peaches were in the can. She said 6

The Judge then told her he will give her 6 days in jail .

Before the Judge could conclude the trial, the woman's husband spoke up and asked the judge if he could say something.

The Judge asked, "What is it?"


The husband said, "she also stole a can of peas."

Yarmouth



Lions Ivan, Bob, Sandra and Fred all getting ready to serve a tasty chicken dinner for the 100 Meals for 100 days.





Congratulations!

Lion Bob presenting check in the amount of \$7775 to Fidelis House Directors. The Yarmouth Lions Club donation was much appreciated. Also in picture is Lion Bob's wife, Yvonne who is 92 years old young.

Middleton



Lion Larry presenting a cheque for \$1000 to Albert for the Middleton & District Arena's Fundraising project.

Annapolis Royal



Our recyclables'!

Barrington





Lion Robert and Lion Murray pictured with KL Georgina and Zone Chairperson Russell.

On March 13, 2024 the Barrington Area Lions Club honored 2 of its members, Lions Robert and Murray, who were inducted into lionism on March 13, 1974. Exactly 50 years of service to our club and our community. They were celebrated with a bit of their service history presented, half century pins, gifts, certificates, chevrons, cake and balloons.

Please note the following positions available in Multiple District N for the 2024-2027 Lions term. They are MD N Global Service Coordinator 2024-2027, Constitution & By-Laws Chair 2024-2027, Diabetes Chair 2024-2027, Pin Chair 2024-2027 and Webmaster 2024-2027.

Please contact MD N CST Lion Jane for more information at 902-840-3097 or mdncstjane@gmail.com

Meteghan


Lion Jean (left) and Vice President Lion Ricky (right) dishing out some shepherd's pie. Lion Jeannine (center) waiting to get a plate to bring to someone who is disabled.





Pictured in the far back: KL Omer, Lions Bobby & Ann Louise: in the front: Lion Joyce and Lion Ricky.






From the far left: Lions Bobby and Ann Louise, KL Omer and Lion Joyce. We had quite a few people stop in at our booth. Here, we had one of the municipality's council members with his son.



Kingston







Kingston Lions 1st Vice President Glen Whitehead presents a cheque for \$500.00 to Amber Juby from 7 Arts in Greenwood to support their ArtBeat Lounge initiative. Also shown (L – R) are Musician Maura Edmunds, Artist/Art therapist Jaime Lee Lightle, Artist & Veteran Jim Lightle and Artist Marc Charbonneau. The Kingston Lions are proud to support the youth in our community and the organizations that support them.

The ArtBeat Lounge aims to engage youth in rural communities and honor the diverse backgrounds (race, culture, religion, education, LGBTQ2+, socio-economic status) of our young people. Facilitators, volunteers, and mentors will start the program with the aim that this will become self-directed by the youth with ongoing guidance and support. ArtBeat Lounge is a project of 7 Arts in Greenwood aimed at youth aged 13 – 18 years of age designed to be a safe and inclusive space to create.





Kingston Nova Scotia Lions Club March 16 at 1:45 AM · 🔊

Well, our monthly community breakfasts are off to a great start and we are seeing lots of new faces and families stopping by! You can't beat a full breakfast with scrambled eggs, hashbrowns, ham, sausage, pancakes, baked beans, toast, coffee, tea & juice. No waiting in line, just grab a table, and our friendly Lions will take your order and deliver it to you while you enjoy a coffee or tea with family and friends.

Unfortunately, due to a scheduling conflict, there will be no Breakfast in April. Our next breakfast will be on Saturday, May 11th from 8 am to 10 am at the Kingston Lions Hall. Remember, children 5 and under eat FREE! We will be celebrating Mothers Day a day early during breakfast......stay tuned for more on this!!

We would like to thank you, our community, for your support and feedback. Hope to see you in May!!

Sackville

The Easter Bunny visited the Sackville Lions Club and he brought his bunny assistant, Lion Jan.





Amherst



Amherst Lions Club Vice President Lion Basil presents a cheque to Coach Mike Gould representing Cumberland Ramblers U15C Gould.



Lion Basil presented a cheque to Rylin Adams to help with his trip to Cuba where he will represent our area for Minor Baseball Team Canada.




Donation of \$250.00 to Cumberland Public Library for March Break activities- Presented by Debra.



Congratulations to Joan and her Bingo partner Lorraine who won big on this weeks TV/Radio Bingo. Joan won \$100 on Game 4 (letter L) plus \$1700 on the loonie ball jackpot, presented by Lion Steve.



Congratulations to Maddison, winner of the Jackpot prize of a Nintendo Switch at our recent Toy Bingo! – Presented by Justin.



Page 8 NS Lion Mar 2024


Hantsport



Hantsport & District Lions Club donating \$ 500.00 to assist Hantsport & Area Community Food Bank. President Lion Duncan makes the presentation to Lisa, Food Bank Co-Ordinator in the center and Beth, Food Bank Treasurer on the right. The Hantsport & District Lions Club wish to thank all our many supporters as we would not be able to make donations such as this without them.

Sheet Harbour

The Sheet Harbour Lions Club would like to thank them for all their wonderful years of service to our community.



Lion Kevin receiving his **50 Year Chevron**



Lion Natasha – 20 Year Chevron, Lion Jonathan – 15 Year Chevron, Lion Lynn – 10 Year Chevron, Lion Judith – 10 Year Chevron and Lion Wanda – 20 Year Chevron.

Dog Guide Puppy Names Selected

Earlier this year I invited clubs to suggest names for the litter of pups that were expected in March. Several clubs submitted names. The pups were born about a month ago: three females and six males. I am happy to share that four of the names submitted from N2 were accepted: Maud, Daurene, Tupper and Hansen. Thanks for the suggestions and we look forward to doing this again next year.

Lion Bill

Best Club Points for Mar 2024

| ZONE 1 | Tatal | 1 | 2 | 2 | 4 | E | 6 | 7 | 0 | 0 | 40 | 44 | 12 | 13 | 14 | 45 | Total | Zees Tetal |
|---|---|--|---|--|---|--|---|---|--|---|--|---|--|--|--|---|---|---|
| Baddeck | Total 2785 | 1 | 2 | 3 | late | 5 | 0 | 1 | 8 | 9 | 10 | 11 | 12 | 13 | 14 | 15 | Total 2785 | Zone Total 7380 |
| Cabot Trail | 120 | 0 | 200 | 25 | 0 | 0 | 0 | 0 | 0 | 0 | 50 | 10 | 90 | 0 | 0 | 0 | 495 | 7560 |
| Glace Bay | 910 | | | | | | | | | | | | | | | | 910 | |
| New Waterford | 0 | | | | | | | | | | | | | | | | 0 | |
| Sydney | 0 | | | | | | | | | | | | | | | | 0 | Zone Average |
| Whycocomaugh | 2875 | 0 | 200 | 25 | 0 | 0 | 0 | 25 | 0 | 25 | 0 | 10 | 30 | 0 | | | 3190 | 1230 |
| ZONE 2 | Total | 0 | 2 | 3 | 4 | 5 | 6 | 7 | 8 | 9 | 10 | 11 | 12 | 13 | 14 | 15 | Total | Zone Total |
| Antigonish Canso | 4505 3670 | 0 | 350 350 | 25 25 | 0 | 0 | 0 | 50 100 | 0 | 25 25 | 50 | 10 | 60 90 | 0 | . 0 | | 5025 4320 | 10700 |
| Louisdale | 0 | | 330 | 23 | - | - 0 | | 100 | - | 23 | 30 | 10 | 30 | - 0 | - 0 | - 0 | 4320 | |
| St. Mary's | 0 | | | | | | | | | | | | | | | | 0 | Zone Average |
| St. Peter's | 525 | 0 | 250 | 25 | 0 | 0 | 0 | 200 | 0 | 175 | 50 | 10 | 120 | 0 | 0 | 0 | 1355 | 2140 |
| ZONE 3 | Total | 1 | 2 | 3 | 4 | 5 | 6 | 7 | 8 | 9 | 10 | 11 | 12 | 13 | 14 | 15 | Total | Zone Total |
| Amherst | 5620 | 0 | 150 | 25 | 0 | 0 | 125 | 150 | 0 | 75 | 50 | 20 | 180 | 0 | 0 | 0 | 6395 | 10650 |
| Oxford | 0 | | | | | | | | | | | | | | | | 0 | |
| Parrsboro Springhill 2011 | 560 2985 | 0 | 350 | 25 | 0 | 0 | 0 | 0 | 0 | 125 | 50 | 10 | 150 | 0 | 0 | 0 | 560 3695 | Zone Average 2663 |
| ZONE 4 | Total | 1 | 2 | 3 | 4 | 5 | 6 | 7 | 8 | 9 | 10 | 11 | 12 | 13 | 14 | 15 | Total | Zone Total |
| Pictou | 3070 | 0 | 200 | 25 | 0 | 0 | 0 | 0 | 0 | 25 | 50 | 10 | 60 | 0 | | | 3440 | 5480 |
| River John | 0 | | | | | | | | | | | | | | | | | Zone Average |
| Stellarton | 1640 | 0 | 200 | 25 | 0 | 0 | 0 | 0 | 0 | 25 | 50 | 10 | 90 | 0 | | | 2040 | 1827 |
| ZONE 5 | Total | 1 | 2 | 3 | 4 | 5 | 6 | 7 | 8 | 9 | 10 | 11 | 12 | 13 | 14 | 15 | Total | Zone Total |
| Canning | 4440 | 0 | 250 | 25 | 0 | 300 | 25 | 150 | 0 | 25 | 50 | 20 | 150 | 0 | | | 5435 | 26370 |
| Hantsport NS Cyber | 6380 310 | 0 | 350 | 25 | 0 | 0 | 25 | 50 | 0 | 25 | 50 | 30 | 150 | 0 | 0 | 0 | 7085 | |
| NS Cyber Port Williams | 4240 | 0 | 150 | 25 | 0 | 200 | 25 | 75 | 0 | 25 | 50 | 10 | 90 | 0 | 0 | 0 | 310 4890 | |
| Windsor | 3295 | | | | | 230 | | , 5 | - 1 | 23 | 50 | 10 | 50 | U | - | " | 3295 | Zone Average |
| Wolfville | 4700 | 0 | 250 | 25 | 0 | 100 | 0 | 75 | 0 | 25 | 50 | 10 | 120 | 0 | 0 | 0 | 5355 | 4395 |
| ZONE 6 | Total | 1 | 2 | 3 | 4 | 5 | 6 | 7 | 8 | 9 | 10 | 11 | 12 | 13 | 14 | 15 | Total | Zone Total |
| Aylesford | 4390 | 0 | 200 | 25 | 0 | -600 | 125 | 75 | 0 | 0 | 50 | 10 | 60 | 0 | | | 4335 | 22715 |
| Berwick | 4145 | 0 | 150 | 25 | 0 | 200 | 0 | 125 | 0 | 25 | 50 | 10 | 30 | 0 | 0 | | 4760 | |
| Coldbrook | 4635 430 | 0 | 250 | 25 | 0 | 0 | 0 | 75 | 0 | 25 | 50 | 10 | 0 | 0 | 0 | 0 | 5070 | 7000 A |
| Kentville Kingston | 7170 | 0 | 350 | 25 | 0 | 0 | 0 | 150 | 0 | 175 | 50 | 20 | 180 | 0 | 0 | 0 | 430 8120 | Zone Average 4543 |
| ZONE 7 | Total | 1 | 2 | 3 | 4 | 5 | 6 | 7 | 8 | 9 | 10 | 11 | 12 | 13 | 14 | 15 | Total | Zone Total |
| Annapolis Royal | 3630 | . 0 | 350 | 25 | 0 | 0 | 0 | 75 | 0 | 25 | 50 | 20 | 120 | 0 | 0 | | 4295 | 10735 |
| Bridgetown | 2200 | . 0 | 150 | 25 | 0 | 0 | 0 | 50 | 0 | 25 | 0 | 10 | 0 | 0 | 0 | 0 | 2460 | |
| DeepBrookWaldec | 0 | | | | | | | | | | | | | | | | 0 | |
| Digby | 0 | | | | | | | | | | | | | | | | 0 | |
| | | | | | | | | | | | | | | | | | THE RESERVOIR | |
| Lawrencetown | 3525 | 0 | 250 | 25 | 0 | 0 | 0 | 25 | | 25 | EO | 20 | 50 | | _ | | | Zone Average |
| Middleton | 0 3525 Total | 0 | 250 | 25 | 0 4 | 0 | 0 | 25 | 0 | 25 | 50 | 20 | 60 | 13 | | | 3980 | 1789 |
| Middleton ZONE 8 | 0 3525 Total 6260 | CONTRACTOR DESCRIPTION | 250 2 300 | 25 3 25 | 0 4 0 | 0 5 100 | 0 6 0 | 25 7 100 | 8 | 25 9 25 | 50 10 50 | 20 11 20 | 60 12 150 | 0 13 0 | 14 | 15 | 3980 Total | Zone Total |
| Middleton | Total | 1 | 2 | 3 | 4 | 5 | 6 | 7 | | 9 | 10 | 11 | 12 | 13 | 14 | 15 0 | 3980 | 1789 |
| Middleton ZONE 8 Barrington Meteghan Pubnico | Total 6260 5090 | 1 0 0 | 2 300 250 | 3 25 25 | 0 0 | 5 100 0 | 6 0 0 | 7 100 125 | 8 0 0 | 9 25 25 | 10 50 50 | 11 20 20 | 12 150 150 | 13 0 0 | 14 0 0 | 15 0 0 | 3980 Total 7030 5735 0 | Zone Total 19200 Zone Average |
| Middleton ZONE 8 Barrington Meteghan Pubnico Yarmouth | Total 6260 5090 0 5645 | 1 0 0 | 2 300 250 250 | 3 25 25 25 | 4 0 0 | 5 100 0 | 6 0 0 | 7 100 125 25 | 0 0 | 9 25 25 100 | 10 50 50 50 | 11 20 20 30 | 12 150 150 210 | 13 0 0 | 14 0 0 | 15 0 0 | 3980 Total 7030 5735 0 6435 | Zone Total 19200 Zone Average 4800 |
| Middleton ZONE 8 Barrington Meteghan Pubnico Yarmouth ZONE 9 | Total 6260 5090 0 5645 Total | 1 0 0 | 2 300 250 250 | 3 25 25 25 25 3 | 4 0 0 0 | 5 100 0 0 5 | 6 0 0 100 6 | 7 100 125 25 7 | 8 0 0 | 9 25 25 25 100 9 | 50 50 50 10 | 11 20 20 30 11 | 12 150 150 210 | 13 0 0 0 | 14 0 0 0 | 15 0 0 0 | 3980 Total 7030 5735 0 6435 Total | Zone Total 19200 Zone Average 4800 Zone Total |
| Middleton ZONE 8 Barrington Meteghan Pubnico Yarmouth ZONE 9 Bridgewater | Total 6260 5090 0 5645 Total 3055 | 1 0 0 | 2 300 250 250 | 3 25 25 25 | 0 0 0 4 0 | 5 100 0 | 6 0 0 | 7 100 125 25 | 0 0 | 9 25 25 100 | 10 50 50 50 | 11 20 20 30 | 12 150 150 210 | 13 0 0 | 14 0 0 0 | 15 0 0 0 | 3980 Total 7030 5735 0 6435 Total 3530 | Zone Total 19200 Zone Average 4800 |
| Middleton ZONE 8 Barrington Meteghan Pubnico Yarmouth ZONE 9 Bridgewater CBNRC | Total 6260 5090 0 5645 Total | 1 0 0 | 2 300 250 250 | 3 25 25 25 25 3 | 4 0 0 0 | 5 100 0 0 5 | 6 0 0 100 6 | 7 100 125 25 7 | 8 0 0 | 9 25 25 25 100 9 | 50 50 50 10 | 11 20 20 30 11 | 12 150 150 210 | 13 0 0 0 | 14 0 0 0 | 15 0 0 0 | 3980 Total 7030 5735 0 6435 Total 3530 900 | Zone Total 19200 Zone Average 4800 Zone Total |
| Middleton ZONE 8 Barrington Meteghan Pubnico Yarmouth ZONE 9 Bridgewater | Total 6260 5090 0 5645 Total 3055 900 | 1 0 0 | 2 300 250 250 | 3 25 25 25 25 3 | 0 0 0 4 0 | 5 100 0 0 5 | 6 0 0 100 6 | 7 100 125 25 7 | 8 0 0 | 9 25 25 25 100 9 | 50 50 50 10 | 11 20 20 30 11 | 12 150 150 210 | 13 0 0 0 | 14 0 0 0 | 15 0 0 0 | 3980 Total 7030 5735 0 6435 Total 3530 | Zone Total 19200 Zone Average 4800 Zone Total |
| Middleton ZONE 8 Barrington Meteghan Pubnico Yarmouth ZONE 9 Bridgewater CBNRC Liverpool Lockport Mahone Bay | Total 6260 5090 0 5645 Total 3055 900 2390 0 | 1 0 0 | 2 300 250 250 | 3 25 25 25 25 3 | 0 0 0 4 0 late | 5 100 0 0 5 | 6 0 0 100 6 | 7 100 125 25 7 | 8 0 0 | 9 25 25 25 100 9 | 50 50 50 10 | 11 20 20 30 11 | 12 150 150 210 | 13 0 0 0 | 14 0 0 0 | 15 0 0 0 | 3980 Total 7030 5735 0 6435 Total 3530 900 2390 0 | Zone Total 19200 Zone Average 4800 Zone Total |
| Middleton ZONE 8 Barrington Meteghan Pubnico Yarmouth ZONE 9 Bridgewater CBNRC Liverpool Lockport Mahone Bay New Germany | Total 6260 5090 0 5645 Total 3055 900 2390 0 0 1630 | 1 0 0 | 2 300 250 250 | 3 25 25 25 25 3 | 0 0 4 0 late | 5 100 0 0 5 | 6 0 0 100 6 | 7 100 125 25 7 | 8 0 0 | 9 25 25 25 100 9 | 50 50 50 10 | 11 20 20 30 11 | 12 150 150 210 | 13 0 0 0 | 14 0 0 0 | 15 0 0 0 | 3980 Total 7030 5735 0 6435 Total 3530 900 2390 0 0 | Zone Total 19200 Zone Average 4800 Zone Total 14990 |
| Middleton ZONE 8 Barrington Meteghan Pubnico Yarmouth ZONE 9 Bridgewater CBNRC Liverpool Lockport Mahone Bay New Germany Riverport | Total 6260 5090 0 5645 Total 3055 900 2390 0 1630 1715 | 1 0 0 | 2 300 250 250 2 250 2 250 | 3 25 25 25 3 25 | 4 0 0 0 4 0 late | 5 100 0 0 5 0 | 6 0 0 100 6 0 | 7 100 125 25 7 25 | 8 0 0 0 8 0 | 9 25 25 100 9 25 | 10 50 50 50 10 50 | 11 20 20 30 11 10 | 12 150 150 210 12 90 | 13 0 0 0 13 0 | 14 0 0 0 14 0 | 15 0 0 0 15 | 3980 Total 7030 5735 0 6435 Total 3530 900 2390 0 1630 1715 | Zone Average 4800 Zone Total 19200 Zone Total 14990 . |
| Middleton ZONE 8 Barrington Meteghan Pubnico Yarmouth ZONE 9 Bridgewater CBNRC Liverpool Lockport Mahone Bay New Germany Riverport Shelburne | Total 6260 5090 0 5645 Total 3055 900 2390 0 1630 1715 4300 | 1 0 0 | 2 300 250 250 2 250 250 | 3 25 25 25 3 25 25 | 4 0 0 0 4 0 late | 5 100 0 0 5 0 | 6 0 0 100 6 0 | 7 100 125 25 7 25 7 | 8 0 0 0 8 0 0 | 9 25 25 100 9 25 | 50 50 50 10 50 | 30 30 11 10 | 12 150 150 210 12 90 | 13 0 0 0 13 0 | 14 0 0 0 14 0 | 15 0 0 15 0 | 3980 Total 7030 5735 0 6435 Total 3530 900 2390 0 0 1630 1715 4825 | Zone Average Zone Average 4800 Zone Total 14990 |
| Middleton ZONE 8 Barrington Meteghan Pubnico Yarmouth ZONE 9 Bridgewater CBNRC Liverpool Lockport Mahone Bay New Germany Riverport Shelburne ZONE 10 | Total 6260 5090 0 5645 Total 3055 900 2390 0 1630 1715 4300 Total | 1 0 0 | 2 300 250 250 2 250 250 250 250 250 | 3 25 25 25 3 25 25 25 25 | 0 0 0 4 0 late late late 0 4 | 5 100 0 0 5 0 | 6 0 0 100 6 0 | 7 100 125 25 7 25 7 25 75 7 | 8 0 0 0 8 0 | 9 25 25 100 9 25 25 | 50 50 50 50 50 50 50 10 50 | 11 20 20 30 11 10 10 | 12 150 150 210 12 90 90 | 13 0 0 0 13 0 | 14 0 0 0 14 0 | 15 0 0 0 15 0 | 3980 Total 7030 5735 0 6435 Total 3530 900 2390 0 1630 1715 4825 Total | Zone Total 19200 Zone Average 4800 Zone Total 14990 Zone Average 1874 Zone Total |
| Middleton ZONE 8 Barrington Meteghan Pubnico Yarmouth ZONE 9 Bridgewater CBNRC Liverpool Lockport Mahone Bay New Germany Riverport Shelburne | Total 6260 5090 0 5645 Total 3055 900 2390 0 1630 1715 4300 | 1 0 0 0 1 0 | 2 300 250 250 2 250 250 | 3 25 25 25 3 25 25 | 4 0 0 0 4 0 late | 5 100 0 0 5 0 | 6 0 0 100 6 0 | 7 100 125 25 7 25 7 | 8 0 0 0 8 0 0 | 9 25 25 100 9 25 | 50 50 50 10 50 | 30 30 11 10 | 12 150 150 210 12 90 | 13 0 0 0 13 0 | 14 0 0 14 0 0 14 0 14 0 | 15 0 0 0 15 0 15 0 | 3980 Total 7030 5735 0 6435 Total 3530 900 2390 0 0 1630 1715 4825 | Zone Average Zone Average 4800 Zone Total 14990 |
| Middleton ZONE 8 Barrington Meteghan Pubnico Yarmouth ZONE 9 Bridgewater CBNRC Liverpool Lockport Mahone Bay New Germany Riverport Shelburne ZONE 10 Arm/Fair/Rock Hubbards Spryfield | Total 6260 5090 0 5645 Total 3055 900 2390 0 1630 1715 4300 Total 3345 1419 | 1 0 0 0 1 0 0 1 0 | 2 300 250 250 2 250 250 250 250 250 250 250 | 3 25 25 25 3 25 25 25 25 25 25 25 | 4 0 0 4 0 1 1 1 1 1 1 1 1 | 5 100 0 0 5 0 | 6 0 0 100 6 0 | 7 100 125 25 7 25 7 25 7 7 7 7 | 8 0 0 0 8 0 8 | 9 25 25 100 9 25 25 25 | 50 50 50 50 50 50 10 50 | 11 20 20 30 11 10 10 11 10 | 12 150 150 210 12 90 90 12 30 | 13 0 0 0 13 0 0 13 | 14 0 0 14 0 0 14 0 14 0 | 15 0 0 0 15 0 15 0 | 3980 Total 7030 5735 0 6435 Total 3530 900 2390 0 1530 1715 4825 Total 3635 2044 | Zone Total Zone Average 4800 Zone Total 14990 Zone Average Zone Total |
| Middleton ZONE 8 Barrington Meteghan Pubnico Yarmouth ZONE 9 Bridgewater CBNRC Liverpool Lockport Mahone Bay New Germany Riverport Shelburne ZONE 10 Arm/Fair/Rock Hubbards Spyfield St Margaret's Bay | Total 6260 5090 0 5645 Total 3055 900 2390 0 1630 17715 4300 Total 3345 1419 4315 3315 | 0 0 1 0 0 1 0 0 1 0 | 2 300 250 2 250 2 250 2 150 200 150 | 25 3 25 3 25 3 25 25 25 25 25 25 25 25 | 4 0 0 4 0 0 1 1 1 1 1 1 1 1 | 5 100 0 5 0 5 0 | 0 0 0 0 0 0 0 0 0 0 0 0 | 7 100 125 25 7 25 7 25 7 7 0 175 0 | 8 0 0 8 0 8 0 8 0 0 | 9 25 25 100 9 25 25 9 25 25 25 25 | 50 50 50 10 50 50 10 50 50 50 50 | 11 20 20 30 11 10 10 11 10 20 10 | 12 150 150 210 12 90 90 12 30 30 90 | 13 0 0 13 0 13 0 13 0 0 20 | 14 0 0 14 0 0 14 0 14 0 0 | 0 15 0 0 15 0 0 0 0 0 0 0 0 0 0 0 0 0 0 | 3980 Total 7030 5735 0 6435 Total 3530 900 2390 0 1630 1715 4825 Total 3635 2044 4685 | Zone Total 13679 Zone Average 4800 Zone Total 14990 Zone Average 1874 Zone Total 13679 Zone Average |
| Middleton ZONE 8 Barrington Meteghan Pubnico Yarmouth ZONE 9 Bridgewater CBNRC Liverpool Lockport Mahone Bay New Germany Riverport Shelburne ZONE 10 Arm/Fair/Rock Hubbards Spryfield St Margaret's Bay ZONE 11 | Total 6260 5090 0 0 5645 Total 3055 900 0 1630 0 1715 4300 Total 3345 1419 4315 3315 Total | 0 1 0 0 1 0 1 0 0 1 0 | 2 300 250 2 250 2 250 2 250 2 150 200 150 | 3 25 25 3 25 3 25 25 25 25 25 25 3 | 4 0 0 4 0 1 1 1 1 1 1 1 1 | 5 100 0 5 0 5 0 5 0 0 5 0 | 6 0 0 100 6 0 0 6 0 0 100 0 | 7 100 125 25 7 25 75 7 0 175 0 | 8 0 0 8 0 8 0 0 8 0 0 8 | 9 25 25 100 9 25 25 9 25 25 25 25 | 50 50 50 10 50 50 10 50 50 10 50 50 | 11 20 20 30 11 10 10 11 10 20 10 | 90 12 30 90 12 90 12 30 30 90 | 0 0 13 0 0 0 13 0 0 0 13 13 13 13 15 15 15 15 15 15 15 15 15 15 15 15 15 | 14 0 0 14 0 0 14 0 0 14 0 0 | 0 0 15 0 0 0 15 0 0 0 15 0 0 0 15 15 0 0 0 0 | 3980 Total 7030 5735 0 6435 Total 3530 900 2390 0 1630 1715 4225 Total 3635 2044 4685 3315 Total | Zone Total 19200 Zone Average 4800 Zone Total 14990 |
| Middleton ZONE 8 Barrington Meteghan Pubnico Yarmouth ZONE 9 Bridgewater CBNRC Liverpool Lockport Mahone Bay New Germany Riverport Shelburne ZONE 10 Arm/Fair/Rock Hubbards Spryfield St Margaret's Bay ZONE 11 Beaverbank-Kinsac | Total 6260 5090 0 5645 Total 3055 900 2390 0 1630 1715 4300 Total 3345 1419 4315 3315 Total 2635 | 0 0 1 0 0 1 0 0 1 0 0 | 2 300 250 250 2 250 250 250 250 250 250 250 | 3 25 25 3 25 25 3 25 25 25 25 25 25 25 25 25 | 4 0 0 | 5 100 0 5 0 5 0 0 5 0 | 6 0 0 100 6 0 0 0 6 0 0 100 0 | 7 100 125 25 7 25 7 25 7 7 0 175 0 | 8 0 0 0 8 0 0 8 0 0 8 | 9 25 25 100 9 25 25 9 25 25 25 25 25 | 50 50 50 50 10 50 50 10 50 50 10 50 50 | 11 20 20 30 11 10 10 11 10 20 10 | 12 150 150 210 12 90 90 12 30 30 90 12 12 | 13 0 0 13 0 13 0 0 13 0 0 20 | 14 0 0 14 0 0 0 0 14 0 0 0 0 0 0 0 0 0 0 | 15 0 0 0 15 0 15 0 0 15 0 0 15 | 3980 Total 7030 5735 0 6435 Total 3530 900 2390 0 1630 1715 4825 Total 3635 2044 4685 3315 Total | Zone Total 19200 Zone Average 4800 Zone Total 14990 |
| Middleton ZONE 8 Barrington Meteghan Pubnico Yarmouth ZONE 9 Bridgewater CBNRC Liverpool Lockport Mahone Bay New Germany Riverport Shelburne ZONE 10 Arm/Fair/Rock Hubbards Spryfield St Margaret's Bay ZONE 11 Beaverbank-Kinsac Bedford | Total 6260 5090 0 0 5645 Total 3055 900 0 1630 0 1715 4300 Total 3345 1419 4315 3315 Total | 0 1 0 0 1 0 1 0 0 1 0 | 2 300 250 2 250 2 250 2 250 2 150 200 150 | 3 25 25 3 25 3 25 25 25 25 25 25 3 | 4 0 0 4 0 1 1 1 1 1 1 1 1 | 5 100 0 5 0 5 0 5 0 0 5 0 | 6 0 0 100 6 0 0 6 0 0 100 0 | 7 100 125 25 7 25 75 7 0 175 0 | 8 0 0 8 0 8 0 0 8 0 0 8 | 9 25 25 100 9 25 25 9 25 25 25 25 | 50 50 50 10 50 50 10 50 50 10 50 50 | 11 20 20 30 11 10 10 11 10 20 10 | 90 12 30 90 12 90 12 30 30 90 | 0 0 13 0 0 0 13 0 0 0 13 13 13 13 15 15 15 15 15 15 15 15 15 15 15 15 15 | 14 0 0 14 0 0 0 0 14 0 0 0 0 0 0 0 0 0 0 | 15 0 0 0 15 0 15 0 0 15 0 0 15 | 3980 Total 7030 5735 0 6435 Total 3530 900 2390 0 1630 1715 4825 Total 3635 2044 4685 3315 Total 3165 5540 | Zone Total 19200 Zone Average 4800 Zone Total 14990 |
| Middleton ZONE 8 Barrington Meteghan Pubnico Yarmouth ZONE 9 Bridgewater CBNRC Liverpool Lockport Mahone Bay New Germany Riverport Shelburne ZONE 10 Arm/Fair/Rock Hubbards Spryfield St Margaret's Bay ZONE 11 Beaverbank-Kinsac | Total 6260 5090 0 5645 Total 3055 900 2390 0 1630 1715 4300 Total 3345 1419 4315 3315 Total 2635 4960 | 0 0 1 0 0 1 0 0 1 0 0 | 2 300 250 250 2 250 250 250 250 250 250 250 | 3 25 25 3 25 25 3 25 25 25 25 25 25 25 25 25 | 4 0 0 | 5 100 0 5 0 5 0 0 5 0 | 6 0 0 100 6 0 0 0 6 0 0 100 0 | 7 100 125 25 7 25 7 25 7 7 0 175 0 | 8 0 0 0 8 0 0 8 0 0 8 | 9 25 25 100 9 25 25 9 25 25 25 25 25 | 50 50 50 50 10 50 50 10 50 50 10 50 50 | 11 20 20 30 11 10 10 11 10 20 10 | 12 150 150 210 12 90 90 12 30 30 90 12 12 | 13 0 0 13 0 13 0 0 13 0 0 20 | 14 0 0 14 0 0 0 0 14 0 0 0 0 0 0 0 0 0 0 | 15 0 0 0 15 0 15 0 0 15 0 0 15 | 3980 Total 7030 5735 0 6435 Total 3530 900 2390 0 1630 1715 4825 Total 3635 2044 4685 3315 Total 3165 5540 0 | Zone Total 13865 Zone Average 4800 Zone Total 14990 Zone Average 1874 Zone Total 13679 Zone Average 3420 Zone Total 13865 |
| Middleton ZONE 8 Barrington Meteghan Pubnico Yarmouth ZONE 9 Bridgewater CBNRC Liverpool Lockport Mahone Bay New Germany Riverport Shelburne ZONE 10 Arm/Fair/Rock Hubbards Spryfield St Margaret's Bay ZONE 11 Beaverbank-Kinsac Bedford Dalhousie Campus | Total 6260 5090 0 5645 Total 3055 900 2390 0 1630 Total 3345 4315 3315 Total 2635 4960 | 0 0 1 0 0 1 0 0 1 0 0 | 2 300 250 250 2 250 250 250 250 250 250 250 | 3 25 25 3 25 25 3 25 25 25 25 25 25 25 25 25 | 4 0 0 | 5 100 0 5 0 5 0 0 5 0 | 6 0 0 100 6 0 0 0 6 0 0 100 0 | 7 100 125 25 7 25 7 25 7 7 0 175 0 | 8 0 0 0 8 0 0 8 0 0 8 | 9 25 25 100 9 25 25 9 25 25 25 25 25 | 50 50 50 50 10 50 50 10 50 50 10 50 50 | 11 20 20 30 11 10 10 11 10 20 10 | 12 150 150 210 12 90 90 12 30 30 90 12 12 | 13 0 0 13 0 13 0 0 13 0 0 20 | 14 0 0 14 0 0 14 0 0 0 14 0 0 0 | 0 15 0 0 15 0 0 0 15 0 0 0 0 15 0 0 0 0 | 3980 Total 7030 0 6435 Total 3530 900 2390 0 1630 1715 4215 Total 3635 2044 4685 33115 Total 3165 5540 0 0 | Zone Total Zone Average 4800 Zone Average 14990 Zone Average Zone Average 3470 Zone Average 3420 Zone Total |
| Middleton ZONE 8 Barrington Meteghan Pubnico Yarmouth ZONE 9 Bridgewater CBNRC Liverpool Lockport Mahone Bay New Germany Riverport Shelburne ZONE 10 Arm/Fair/Rock Hubbards Spryfield St Margaret's Bay ZONE 11 Beaverbank-Kinsac Bedford Dalhousie Campus Fall River Sackville ZONE 12 | Total 6260 5090 0 5645 Total 3055 900 2390 0 1630 1715 4300 Total 3345 1419 4315 3315 Total 2635 4960 0 0 0 1 4715 Total | 0 0 0 1 0 0 0 1 0 0 0 0 | 2 300 250 2 250 2 250 2 250 2 150 200 150 2 300 150 2 | 25 25 25 3 25 25 3 25 25 25 25 25 25 25 25 25 25 25 25 25 | 4 0 0 4 0 0 1 1 1 1 1 1 1 1 | 5 100 0 5 0 5 0 5 0 0 0 5 0 | 6 0 0 100 6 0 0 0 6 0 100 0 0 125 | 7 100 125 25 7 25 7 25 7 0 175 0 7 0 25 7 | 8 0 0 0 8 0 0 8 0 0 0 0 0 | 9 25 25 100 9 25 25 9 25 25 25 25 25 25 | 50 50 50 10 50 50 10 50 50 50 50 50 50 | 11 20 20 30 11 10 10 11 10 20 10 20 20 11 | 12 150 150 210 12 90 12 30 90 12 12 120 60 | 13 0 0 13 0 13 0 0 13 0 20 | 14 0 0 14 0 0 14 0 0 0 14 0 0 0 | 0 15 0 0 15 0 0 0 15 0 0 0 0 15 0 0 0 0 | 3980 Total 7030 5735 0 6435 Total 3530 900 0 1630 1715 4825 Total 3635 2044 4685 3315 Total 3165 5540 0 0 5160 Total | Zone Total 13865 Zone Average 4800 Zone Total 14990 Zone Average 1874 Zone Total 13679 Zone Average 3420 Zone Total 13865 |
| Middleton ZONE 8 Barrington Meteghan Pubnico Yarmouth ZONE 9 Bridgewater CBNRC Liverpool Lockport Mahone Bay New Germany Riverport Shelburne ZONE 10 Arm/Fair/Rock Hubbards Spryfield St Margaret's Bay ZONE 11 Beaverbank-Kinsac Bedford Dalhousie Campus Fall River Sackville ZONE 12 Cole Harbour | Total 6260 5090 0 5645 Total 3055 900 2390 0 1630 1715 4300 Total 3345 1419 4315 3315 Total 2635 4960 0 0 4715 Total 4160 | 1 0 0 1 0 1 0 0 1 0 0 0 0 | 2 300 250 250 2 250 250 250 250 250 250 250 | 3 25 25 25 3 25 25 25 25 25 25 25 25 25 25 25 25 25 | 4 | 5 100 0 5 0 5 0 0 5 0 0 0 0 0 0 5 0 | 0 0 0 0 0 0 0 0 0 0 0 0 0 0 0 0 0 0 0 | 7 100 125 25 7 25 7 25 7 7 0 175 0 25 7 0 25 | 8 0 0 0 8 0 0 8 0 0 0 0 0 | 9 25 25 100 9 25 25 9 25 25 25 25 25 25 25 | 50 50 50 10 50 50 10 50 50 50 50 50 50 50 | 11 20 20 30 11 10 11 10 20 10 11 20 20 11 | 12 150 150 210 12 90 90 12 30 30 90 12 120 60 120 120 120 120 120 120 120 12 | 13 0 0 13 0 13 0 20 13 0 0 0 13 | 14 0 0 14 0 0 0 14 0 0 0 14 0 0 0 14 0 0 0 14 0 0 0 0 | 15 0 0 15 0 0 0 15 0 0 0 15 0 0 0 15 0 0 0 0 | 3980 Total 7030 5735 0 6435 Total 3530 900 2390 0 1630 1715 4825 Total 3635 2044 4685 3315 Total 3165 5540 0 0 5160 Total | Zone Average 4800 Zone Average 4800 Zone Total 14990 Zone Average 1874 Zone Average 1874 Zone Total 13679 Zone Average 3420 Zone Total 2 Cone Average 3420 Zone Average 2773 |
| Middleton ZONE 8 Barrington Meteghan Pubnico Yarmouth ZONE 9 Bridgewater CBNRC Liverpool Lockport Mahone Bay New Germany Riverport Shelburne ZONE 10 Arm/Fair/Rock Hubbards Spryfield St Margaret's Bay ZONE 11 Beaverbank-Kinsac Bedford Dalhousie Campus Fall River Sackville ZONE 12 Cole Harbour Dartmouth | Total 6260 5090 0 5645 Total 3055 900 2390 0 1630 1715 4300 Total 3345 1419 4315 Total 2635 4960 0 0 0 4715 Total 4160 3190 | 0 0 1 0 0 1 0 0 1 0 0 0 0 | 2 300 250 250 2 250 2 250 2 150 200 150 2 300 150 2 300 150 2 | 3 25 25 3 25 25 3 25 25 25 25 25 25 25 25 25 25 25 25 25 | 4 | 5 100 0 5 0 5 0 0 0 5 0 0 0 0 0 | 0 0 0 0 0 0 0 0 0 0 0 0 0 0 0 0 0 0 0 | 7 100 125 25 7 25 7 25 7 0 175 0 25 7 0 25 | 8 0 0 0 8 0 8 0 0 0 0 8 0 0 | 9 25 25 100 9 25 25 9 25 25 25 25 25 25 25 25 25 25 25 25 25 | 50 50 50 10 50 50 10 50 50 50 50 50 50 50 | 11 20 20 30 11 10 11 10 20 11 11 20 20 20 11 11 20 20 | 90 12 30 90 12 30 12 12 30 12 12 120 60 150 150 | 13 0 0 13 0 13 0 0 13 0 0 0 0 0 0 0 0 0 | 14 0 0 14 0 0 0 14 0 0 0 0 14 0 0 0 0 0 | 15 0 0 15 0 15 0 0 15 0 0 0 15 0 0 | 3980 Total 7030 0 6435 Total 3530 900 2390 0 1630 1715 4255 Total 3635 2044 4685 3315 Total 3165 5540 0 0 Total 4252 53540 | Zone Average |
| Middleton ZONE 8 Barrington Meteghan Pubnico Yarmouth ZONE 9 Bridgewater CBNRC Liverpool Lockport Mahone Bay New Germany Riverport Shelburne ZONE 10 Arm/Fair/Rock Hubbards Spryfield St Margaret's Bay ZONE 11 Beaverbank-Kinsac Bedford Dalhousie Campus Fall River Sackville ZONE 12 Cole Harbour Dartmouth EasternPas/Cow Bay | Total 6260 5090 0 5645 Total 3055 900 2390 0 1630 1715 4300 Total 3345 1419 4315 3315 Total 2635 4960 0 0 4715 Total 4160 3190 7205 | 1 0 0 1 0 1 0 0 1 0 0 0 0 | 2 300 250 250 2 250 250 250 250 250 250 250 | 3 25 25 25 3 25 25 25 25 25 25 25 25 25 25 25 25 25 | 4 | 5 100 0 5 0 5 0 0 5 0 0 0 0 0 0 5 0 | 0 0 0 0 0 0 0 0 0 0 0 0 0 0 0 0 0 0 0 | 7 100 125 25 7 25 7 25 7 7 0 175 0 25 7 0 25 | 8 0 0 0 8 0 0 8 0 0 0 0 0 | 9 25 25 100 9 25 25 9 25 25 25 25 25 25 25 | 50 50 50 10 50 50 10 50 50 50 50 50 50 50 | 11 20 20 30 11 10 11 10 20 10 11 20 20 11 | 12 150 150 210 12 90 90 12 30 30 90 12 120 60 120 120 120 120 120 120 120 12 | 13 0 0 13 0 13 0 20 13 0 0 0 13 | 14 0 0 0 14 0 0 0 14 0 0 0 0 14 0 0 0 0 | 15 0 0 15 0 15 0 0 15 0 0 0 15 0 0 | 3980 Total 7030 5735 0 6435 Total 3530 900 2390 0 0 1630 1715 4825 Total 3635 2044 4685 3315 Total 3165 5540 0 0 0 5160 Total 4525 3540 8025 | Zone Average 4800 Zone Average 4800 Zone Total 14990 Zone Average 1874 Zone Average 3874 Zone Total 13865 Zone Average 2773 Zone Total 17450 |
| Middleton ZONE 8 Barrington Meteghan Pubnico Yarmouth ZONE 9 Bridgewater CBNRC Liverpool Lockport Mahone Bay New Germany Riverport Shelburne ZONE 10 Arm/Fair/Rock Hubbards Spryfield St Margaret's Bay ZONE 11 Beaverbank-Kinsac Bedford Dalhousie Campus Fail River Sackville ZONE 12 Cole Harbour Dartmouth EasternPas/Cow Bay Lake Echo | Total 6260 5090 0 5645 Total 3055 900 2390 0 1630 1715 4300 Total 3345 1419 4315 3315 Total 2635 4960 0 0 4715 Total 4160 3190 7205 | 0 0 1 0 0 1 0 0 1 0 0 0 0 | 2 300 250 250 2 250 2 250 2 150 200 150 2 300 150 2 300 150 2 | 3 25 25 3 25 25 3 25 25 25 25 25 25 25 25 25 25 25 25 25 | 4 | 5 100 0 5 0 5 0 0 0 5 0 0 0 0 0 | 0 0 0 0 0 0 0 0 0 0 0 0 0 0 0 0 0 0 0 | 7 100 125 25 7 25 7 25 7 0 175 0 25 7 0 25 | 8 0 0 0 8 0 8 0 0 0 0 8 0 0 | 9 25 25 100 9 25 25 9 25 25 25 25 25 25 25 25 25 25 25 25 25 | 50 50 50 10 50 50 10 50 50 50 50 50 50 50 | 11 20 20 30 11 10 11 10 20 11 11 20 20 20 11 11 20 20 | 90 12 30 90 12 30 12 12 30 12 12 120 60 150 150 | 13 0 0 13 0 13 0 0 13 0 0 0 0 0 0 0 0 0 | 14 0 0 14 0 0 0 14 0 0 0 0 14 0 0 0 0 0 | 15 0 0 15 0 15 0 0 15 0 0 0 15 0 0 | 3980 Total 7030 5735 0 6435 Total 3530 900 2390 0 1630 1715 4825 Total 3635 2044 4685 3315 Total 3165 5540 0 0 5160 Total 4525 3540 8025 965 | Zone Average Zone Average 4800 Zone Total 14990 Zone Average 1874 Zone Total 13865 Zone Average 2773 Zone Total 17450 Zone Average |
| Middleton ZONE 8 Barrington Meteghan Pubnico Yarmouth ZONE 9 Bridgewater CBNRC Liverpool Lockport Mahone Bay New Germany Riverport Shelburne ZONE 10 Arm/Fair/Rock Hubbards Spryfield St Margaret's Bay ZONE 11 Beaverbank-Kinsac Bedford Dalhousie Campus Fall River Sackville ZONE 12 Cole Harbour Dartmouth EasternPas/Cow Bay Lake Echo Preston | Total 6260 5090 0 5645 Total 3055 900 2390 0 1630 1715 4300 Total 3345 1419 4315 3315 Total 2635 4960 0 0 4715 Total 4160 3190 7205 | 0 0 1 0 0 1 0 0 1 0 0 0 0 | 2 300 250 250 2 250 2 250 2 150 200 150 2 300 150 2 300 150 2 | 3 25 25 3 25 25 3 25 25 25 25 25 25 25 25 25 25 25 25 25 | 4 | 5 100 0 5 0 5 0 0 5 0 0 0 100 | 6 0 0 100 6 0 0 100 0 125 | 7 100 125 25 7 25 7 25 7 7 0 175 0 25 7 0 25 | 8 0 0 8 0 8 0 0 0 0 0 0 0 0 0 0 0 | 9 25 25 100 9 25 25 9 25 25 25 25 25 25 25 25 25 25 25 25 25 | 50 50 50 10 50 50 10 50 50 50 50 50 50 50 | 11 20 20 30 11 10 11 10 20 20 20 11 11 10 20 20 20 30 11 11 10 20 30 30 30 40 40 40 40 40 40 40 40 40 4 | 12 150 150 210 12 90 12 30 30 90 12 120 60 150 150 10 11 12 12 13 14 15 16 17 18 18 18 18 18 18 18 18 18 18 | 13 0 0 13 0 13 0 20 13 0 0 13 0 0 0 | 14 0 0 14 0 0 0 0 14 0 0 0 0 0 0 0 0 0 0 | 15 0 0 15 0 15 0 0 15 0 0 0 0 15 0 0 0 0 | 3980 Total 7030 5735 0 6435 Total 3530 900 2390 0 0 1630 1715 4225 Total 3635 2044 4685 3315 Total 3165 5540 0 0 5160 Total 4525 3540 8025 9655 395 | Zone Average 4800 Zone Average 4800 Zone Total 13679 Zone Average 1374 Zone Total 13679 Zone Total 13865 Zone Average 2773 Zone Total 17450 |
| Middleton ZONE 8 Barrington Meteghan Pubnico Yarmouth ZONE 9 Bridgewater CBNRC Liverpool Lockport Mahone Bay New Germany Riverport Shelburne ZONE 10 Arm/Fair/Rock Hubbards Spryfield St Margaret's Bay ZONE 11 Beaverbank-Kinsac Bedford Dalhousie Campus Fail River Sackville ZONE 12 Cole Harbour Dartmouth EasternPas/Cow Bay Lake Echo | Total 6260 5090 0 5645 Total 3055 900 2390 0 1630 1715 4300 Total 3345 1419 4315 3315 Total 2635 4960 0 0 4715 Total 4160 3190 7205 965 | 0 0 1 0 0 1 0 0 0 0 0 0 0 | 2 300 250 2 250 2 250 2 150 2 200 150 2 2 250 2 200 200 350 | 3 25 25 3 25 3 25 25 25 25 25 25 25 25 25 25 25 25 25 | 4 | 5 100 0 5 0 5 0 0 0 5 0 0 0 0 0 | 0 0 0 0 0 0 0 0 0 0 0 0 0 0 0 0 0 0 0 | 7 100 125 25 7 25 7 25 7 0 175 0 25 7 0 25 | 8 0 0 0 8 0 8 0 0 0 0 8 0 0 | 9 25 25 100 9 25 25 9 25 25 25 25 25 25 25 25 25 25 25 25 25 | 50 50 50 10 50 50 10 50 50 50 50 50 50 50 | 11 20 20 30 11 10 11 10 20 11 11 20 20 20 11 11 20 20 | 90 12 30 90 12 30 12 12 30 12 12 120 60 150 150 | 13 0 0 13 0 13 0 0 13 0 0 0 0 0 0 0 0 0 | 14 0 0 14 0 0 0 14 0 0 0 0 14 0 0 0 0 0 | 15 0 0 15 0 15 0 0 15 0 0 0 15 0 0 | 3980 Total 7030 5735 0 6435 Total 3530 900 2390 0 1630 1715 4825 Total 3635 2044 4685 3315 Total 3165 5540 0 0 5160 Total 4525 3540 8025 965 | Zone Average Zone Average 4800 Zone Total 14990 Zone Average 1874 Zone Total 13679 Zone Average 2703 Zone Average 2773 Zone Total 17450 Zone Total 277450 |
| Middleton ZONE 8 Barrington Meteghan Pubnico Yarmouth ZONE 9 Bridgewater CBNRC Liverpool Lockport Mahone Bay New Germany Riverport Shelburne ZONE 10 Arm/Fair/Rock Hubbards Spryfield St Margaret's Bay ZONE 11 Beaverbank-Kinsac Bedford Dalhousie Campus Fall River Sackville ZONE 12 Cole Harbour Dartmouth EasternPas/Cow Bay Lake Echo Preston ZONE 13 | Total 6260 5090 0 5645 Total 3055 900 2390 0 1630 1715 4300 Total 3345 1419 4315 Total 2635 4960 0 0 4715 Total 4160 3190 7205 965 395 Total | 0 0 1 0 0 1 0 0 0 0 0 0 0 | 2 300 250 2 250 2 250 2 150 2 200 150 2 2 250 2 200 200 350 | 3 25 25 3 25 3 25 25 25 25 25 25 25 25 25 25 25 25 25 | 4 | 5 100 0 5 0 5 0 0 0 0 100 | 6 0 0 100 6 0 0 100 0 125 | 7 100 125 25 7 25 7 25 7 7 0 175 0 25 7 0 25 | 8 0 0 8 0 8 0 0 0 0 0 0 0 0 0 0 0 | 9 25 25 100 9 25 25 9 25 25 25 25 25 25 25 25 25 25 25 25 25 | 50 50 50 10 50 50 10 50 50 50 50 50 50 50 | 11 20 20 30 11 10 11 10 20 20 20 11 11 10 20 20 20 30 11 11 10 20 30 30 30 40 40 40 40 40 40 40 40 40 4 | 12 150 150 210 12 90 12 30 30 90 12 120 60 150 150 10 11 12 12 13 14 15 16 17 18 18 18 18 18 18 18 18 18 18 | 13 0 0 13 0 13 0 20 13 0 0 13 0 0 0 | 14 0 0 14 0 0 0 0 14 0 0 0 0 0 0 0 0 0 0 | 15 0 0 15 0 15 0 0 15 0 0 0 0 15 0 0 0 0 | 3980 Total 7030 0 6435 Total 3530 900 2390 0 1630 1715 4215 Total 3635 2044 4685 3315 Total 3165 5540 0 0 Total 4252 3540 8025 3550 Total | Zone Average Zone Average 4800 Zone Total 14990 Zone Average 1874 Zone Total 13679 Zone Average 2773 Zone Total 17450 Zone Average 2773 Zone Total 2006 Zone Total 2006 Zone Total 2007 Zone Total 2008 Zone Total 2008 |
| Middleton ZONE 8 Barrington Meteghan Pubnico Yarmouth ZONE 9 Bridgewater CBNRC Liverpool Lockport Mahone Bay New Germany Riverport Shelburne ZONE 10 Arm/Fair/Rock Hubbards Spryfield St Margaret's Bay ZONE 11 Beaverbank-Kinsac Bedford Dalhousie Campus Fall River Sackville ZONE 12 Cole Harbour Dartmouth EasternPas/Cow Bay Lake Echo Preston ZONE 13 Enfield Miliford Shubenacadie | Total 6260 5090 0 5645 Total 3055 900 2390 0 1630 1715 4300 Total 3345 1419 4315 3315 Total 2635 4960 0 0 4715 Total 4160 3190 7205 965 395 Total 450 0 0 2125 | 1 0 0 1 0 1 0 0 0 0 0 0 0 0 0 1 0 | 2 300 250 2 250 2 250 2 250 2 150 200 150 2 2 250 2 2 2 2 2 3 3 0 2 2 2 2 2 2 2 2 2 2 2 | 3 25 25 3 25 3 25 25 25 25 25 25 25 25 25 25 25 25 25 | 4 | 5 100 0 5 0 5 0 0 5 0 0 0 100 | 6 0 0 100 6 0 0 100 0 125 | 7 100 125 25 7 25 7 25 7 0 175 0 25 7 0 25 7 | 8 0 0 0 8 0 0 8 0 0 0 0 0 0 8 0 0 | 9 25 25 100 9 25 25 9 25 25 25 25 25 25 25 25 9 0 25 25 9 | 50 50 50 10 50 50 10 50 50 50 50 50 50 50 | 11 20 20 30 11 10 10 11 10 20 10 11 10 20 11 11 10 20 30 11 | 12 150 150 210 12 90 12 30 30 90 12 120 60 12 120 120 120 120 120 120 120 | 13 0 0 13 0 13 0 0 13 0 0 0 13 0 0 0 13 0 0 13 0 0 13 0 0 13 0 0 0 0 0 0 0 0 0 0 0 0 0 | 14 0 0 14 0 0 0 14 0 0 0 14 14 14 14 14 | 15 0 0 15 0 15 0 0 15 0 0 0 15 0 0 0 15 0 0 15 0 0 0 15 0 0 0 0 0 0 0 0 0 0 0 0 0 | 3980 Total 7030 5735 0 6435 Total 3530 900 2390 0 0 1630 1715 4225 Total 3635 2044 4685 3315 Total 3165 5540 0 0 5160 Total 4525 3540 8025 9655 395 Total 4500 | Zone Average 4800 Zone Average 4800 Zone Total 14990 Zone Average 1874 Zone Total 13679 Zone Average 2773 Zone Total 13865 Zone Average 2773 Zone Total 17450 Zone Average 2782 Zone Average 2793 Zone Total 17450 Zone Average 3490 Zone Total 5295 Zone Average |
| Middleton ZONE 8 Barrington Meteghan Pubnico Yarmouth ZONE 9 Bridgewater CBNRC Liverpool Lockport Mahone Bay New Germany Riverport Shelburne ZONE 10 Arm/Fair/Rock Hubbards Spryfield St Margaret's Bay ZONE 11 Beaverbank-Kinsac Bedford Dalhousie Campus Fall River Sackville ZONE 12 Cole Harbour Dartmouth EasternPas/Cow Bay Lake Echo Preston ZONE 13 Enfield Milford Shubenacadie Truro | Total 6260 5090 0 5645 Total 3055 900 2390 0 1630 1715 4300 Total 3345 1419 4315 3315 Total 2635 4960 0 4715 Total 4160 3190 7205 965 395 Total 450 0 0 2125 | 1 0 0 1 0 1 0 0 0 0 1 0 0 0 0 | 2 300 250 250 2 250 2 250 2 150 200 150 2 2 300 150 2 2 2 2 300 2 2 300 150 | 3 25 25 3 25 25 3 25 25 25 25 25 25 25 25 3 25 25 25 25 25 25 25 25 25 25 25 25 25 | 4 | 5 100 0 5 0 5 0 0 5 0 0 0 0 5 0 0 0 0 5 0 0 | 6 0 0 100 6 0 0 100 0 125 | 7 100 125 25 7 25 7 25 7 0 175 0 25 7 0 25 7 0 175 0 0 0 0 0 0 0 0 0 0 0 0 0 0 0 0 0 0 0 | 8 0 0 0 8 0 8 0 0 0 0 8 0 0 0 0 8 8 | 9 25 25 25 100 9 25 25 25 25 25 25 25 25 25 25 25 25 25 | 50 50 50 10 50 50 10 50 50 50 50 50 50 10 50 50 50 50 50 50 50 50 50 50 50 50 50 | 11 20 20 30 11 10 11 10 20 10 11 10 20 20 11 11 10 20 30 11 11 10 11 10 11 10 10 11 10 10 | 12 150 150 210 12 90 12 30 30 90 12 120 60 150 12 120 120 120 120 120 120 120 | 13 0 0 13 0 13 0 13 0 0 13 0 13 0 13 0 13 0 13 0 13 0 13 0 13 0 0 0 0 0 0 0 0 0 0 0 0 0 | 14 0 0 14 0 0 0 0 14 0 0 0 0 0 0 0 0 0 0 | 15 0 0 15 0 0 0 15 0 0 0 0 15 0 0 0 0 15 0 0 0 0 | 3980 Total 7030 0 6435 Total 3530 900 2390 0 0 1630 1715 4225 Total 3635 2044 4685 3315 Total 3165 5540 0 5160 Total 4525 3540 8025 965 Total 4500 0 0 0 1701 0 0 1701 0 0 1701 0 0 1701 0 0 1701 0 0 1701 0 0 1701 0 0 1701 0 0 1701 0 0 1701 0 0 1701 0 0 1701 0 0 1701 0 0 1701 0 0 1701 0 0 0 1701 0 0 0 1701 0 0 0 0 | Zone Average |
| Middleton ZONE 8 Barrington Meteghan Pubnico Yarmouth ZONE 9 Bridgewater CBNRC Liverpool Lockport Mahone Bay New Germany Riverport Shelburne ZONE 10 Arm/Fair/Rock Hubbards Spryfield St Margaret's Bay ZONE 11 Beaverbank-Kinsac Bedford Dalhousie Campus Fall River Sackville ZONE 12 Cole Harbour Dartmouth EasternPas/Cow Bay Lake Echo Preston ZONE 13 Enfield Miliford Shubenacadie Truro | Total 6260 5090 0 5645 Total 3055 900 2390 0 1630 1715 4300 Total 3345 1419 4315 3315 Total 2635 4960 0 0 4715 Total 4160 3190 7205 965 365 Total 450 0 0 0 1 1 1 1 1 1 1 1 1 1 1 1 1 1 1 1 | 1 0 0 1 0 1 0 0 0 1 0 0 0 0 1 0 | 2 300 250 250 2 250 2 250 2 250 2 200 150 2 2 2 2 2 2 2 2 2 2 2 2 2 2 2 2 2 2 2 | 3 25 25 3 25 25 3 25 25 25 25 25 25 25 25 25 3 25 25 25 25 25 25 25 25 25 25 25 25 25 | 4 | 5 100 0 5 0 5 0 0 0 0 0 5 0 0 0 0 5 0 0 0 0 5 0 | 6 0 0 100 6 0 0 0 100 0 0 125 | 7 100 125 25 7 25 7 25 7 0 175 0 25 7 0 25 7 0 125 | 8 0 0 0 8 0 0 8 0 0 0 0 0 8 0 0 0 0 0 8 0 0 | 9 25 25 25 100 9 25 25 25 25 25 25 25 25 25 25 25 25 25 | 50 50 50 50 50 10 50 50 50 50 50 50 50 50 50 | 11 20 20 30 11 10 11 10 20 10 11 10 20 11 10 20 11 11 10 20 11 11 10 11 11 10 11 11 10 11 11 | 12 150 150 210 12 90 90 12 30 30 90 12 120 60 12 12 30 12 12 12 12 12 12 12 12 12 12 | 13 0 0 13 0 13 0 0 13 0 0 13 0 0 13 0 13 0 13 0 13 0 13 0 0 13 0 0 0 0 0 0 0 0 0 0 0 0 0 | 14 0 0 14 0 0 0 14 14 0 0 0 14 14 14 14 16 16 16 16 16 16 16 16 16 16 16 16 16 | 15 0 0 15 0 0 0 15 0 0 0 15 0 0 0 15 0 0 0 15 0 0 0 15 0 0 0 0 | 3980 Total 7030 6435 Total 3530 900 2390 0 0 1630 1715 4825 Total 3635 2044 4685 3315 Total 3165 5540 0 0 15160 Total 4525 7540 8025 965 3955 Total 450 0 0 2125 2720 Total | Zone Average |
| Middleton ZONE 8 Barrington Meteghan Pubnico Yarmouth ZONE 9 Bridgewater CBNRC Liverpool Lockport Mahone Bay New Germany Riverport Shelburne ZONE 10 Arm/Fair/Rock Hubbards Spryfield St Margaret's Bay ZONE 11 Beaverbank-Kinsac Bedford Dalhousie Campus Fail River Sackville ZONE 12 Cole Harbour Dartmouth EastemPas/Cow Bay Lake Echo Preston ZONE 13 Enfield Milford Shubenacadie Truro ZONE 14 Chezzetcook | Total 6260 5090 0 5645 Total 3055 900 2390 0 1630 1715 4300 Total 3345 1419 4315 3315 Total 2635 4960 0 4715 Total 4160 3190 7205 965 395 Total 450 0 0 2125 2465 Total 3325 | 1 0 0 1 0 0 1 0 0 0 0 0 1 0 0 0 0 1 0 | 2 300 250 250 2 250 250 250 250 250 250 250 | 25 25 3 25 25 3 25 25 25 25 25 25 25 25 3 25 25 25 3 25 25 25 25 25 25 25 25 25 25 25 25 25 | 4 | 5 100 0 5 0 5 0 0 5 0 0 0 0 0 5 0 0 0 0 | 6 0 0 100 6 0 0 0 100 0 0 125 | 7 100 125 25 7 25 7 25 7 0 175 0 25 7 0 25 7 0 125 | 8 0 0 0 8 0 0 8 0 0 0 0 8 0 0 0 0 8 0 0 | 9 25 25 25 100 9 25 25 9 25 25 25 25 25 9 0 25 25 9 0 25 9 | 50 50 50 10 50 50 10 50 50 50 50 50 10 50 50 10 50 50 50 50 50 50 50 50 50 50 50 50 50 | 11 20 20 30 11 10 10 10 10 20 10 20 11 10 20 11 10 20 11 10 10 11 10 10 11 10 10 1 | 12 150 150 210 12 90 90 12 30 30 90 12 120 60 12 30 30 90 12 12 30 30 12 12 12 12 12 12 12 12 12 12 | 13 0 0 13 0 13 0 0 13 0 0 13 0 0 13 0 0 13 0 13 0 13 0 0 13 0 0 0 13 0 0 0 0 0 0 0 0 0 0 0 0 0 | 14 0 0 14 0 0 0 14 14 0 0 14 0 0 14 0 0 0 14 0 0 0 0 | 15 0 0 15 0 0 15 0 0 15 0 0 15 0 0 15 0 0 0 15 0 0 0 15 0 0 0 15 0 0 0 0 | 3980 Total 7030 5735 0 6435 Total 3330 900 2390 0 0 1630 1715 4825 Total 3635 2044 4685 3315 Total 3165 5540 0 0 1630 Total 4525 5540 0 2125 2720 7041 450 | Zone Average Zone Average 4800 Zone Total 14990 Zone Average 1874 Zone Total 13679 Zone Average 2773 Zone Total 17450 Zone Average 2773 Zone Total 2000 Zone Average 2773 Zone Total 2000 Zone Average 3490 Zone Average 3490 Zone Total 5295 |
| Middleton ZONE 8 Barrington Meteghan Pubnico Yarmouth ZONE 9 Bridgewater CBNRC Liverpool Lockport Mahone Bay New Germany Riverport Shelburne ZONE 10 Arm/Fair/Rock Hubbards Spryfield St Margaret's Bay ZONE 11 Beaverbank-Kinsac Bedford Dalhousie Campus Fall River Sackville ZONE 12 Cole Harbour Dartmouth EasternPas/Cow Bay Lake Echo Preston ZONE 13 Enfield Miliford Shubenacadie Truro ZONE 14 Chezzetcook Musq. Hbr | Total 6260 5090 0 5645 Total 3055 900 2390 0 1630 1715 4300 Total 3345 1419 4315 3315 Total 2635 4960 0 0 4715 Total 4160 3190 7205 965 395 Total 450 0 0 2125 2465 Total 3325 5 Total | 1 0 0 1 0 1 0 0 0 1 0 0 0 0 1 0 | 2 300 250 250 2 250 2 250 2 250 2 200 150 2 2 2 2 2 2 2 2 2 2 2 2 2 2 2 2 2 2 2 | 3 25 25 3 25 3 25 25 25 25 25 25 25 25 25 25 25 25 25 | 4 | 5 100 0 5 0 5 0 0 5 0 0 0 0 5 0 0 0 5 0 0 0 5 0 | 6 0 0 100 6 0 0 100 0 125 0 6 0 0 125 | 7 100 125 25 7 25 7 25 7 0 175 0 25 7 0 0 25 7 7 0 0 125 | 8 0 0 0 8 0 0 8 0 0 0 0 0 0 8 0 0 0 0 0 | 9 25 25 25 100 9 25 25 9 25 25 25 25 25 9 0 25 25 9 0 9 | 50 50 50 10 50 50 10 50 50 50 50 50 10 50 50 50 10 50 50 50 50 50 50 50 50 50 50 50 50 50 | 11 20 20 30 11 10 11 10 20 20 11 10 20 30 11 11 10 20 11 11 10 11 10 11 10 10 11 11 | 12 150 150 210 12 90 12 30 30 90 12 120 150 12 120 12 120 12 120 12 120 12 120 12 120 12 120 120 | 13 0 0 13 0 13 0 0 13 0 0 0 13 0 0 13 0 0 13 0 13 0 13 0 0 13 0 0 0 13 0 0 0 0 0 0 0 0 0 0 0 0 0 | 14 0 0 14 14 0 0 0 0 14 0 0 0 0 0 0 0 0 | 15 0 0 0 15 0 0 0 15 0 0 0 15 0 0 0 15 0 0 0 0 | 3980 Total 7030 5735 0 6435 Total 3530 900 2390 0 0 1630 1715 4225 Total 3635 2044 4685 3315 Total 3165 5540 0 0 5160 Total 4525 3540 8025 9655 395 Total 4500 0 1030 1030 1030 1030 1030 1030 1030 | Zone Total 1385 Zone Average 1874 Zone Average 1874 Zone Average 1874 Zone Average 3420 Zone Average 2773 Zone Total 13865 Zone Average 2773 Zone Total 17450 Zone Average 17450 Zone Average 17450 |
| Middleton ZONE 8 Barrington Meteghan Pubnico Yarmouth ZONE 9 Bridgewater CBNRC Liverpool Lockport Mahone Bay New Germany Riverport Shelburne ZONE 10 Arm/Fair/Rock Hubbards Spryfield St Margaret's Bay ZONE 11 Beaverbank-Kinsac Bedford Dalhousie Campus Fail River Sackville ZONE 12 Cole Harbour Dartmouth EastemPas/Cow Bay Lake Echo Preston ZONE 13 Enfield Milford Shubenacadie Truro ZONE 14 Chezzetcook | Total 6260 5090 0 5645 Total 3055 900 2390 0 1630 1715 4300 Total 3345 1419 4315 3315 Total 2635 4960 0 4715 Total 4160 3190 7205 965 395 Total 450 0 0 2125 2465 Total 3325 | 1 0 0 0 1 0 0 0 0 0 0 0 0 0 0 0 0 0 0 0 | 2 300 250 250 2 250 250 250 250 250 250 250 | 25 25 3 25 25 3 25 25 25 25 25 25 25 25 3 25 25 25 3 25 25 25 25 25 25 25 25 25 25 25 25 25 | 4 | 5 100 0 5 0 5 0 0 5 0 0 0 0 0 5 0 0 0 0 | 6 0 0 100 6 0 0 0 100 0 0 125 | 7 100 125 25 7 25 7 25 7 0 175 0 25 7 0 25 7 0 125 | 8 0 0 0 8 0 0 8 0 0 0 0 8 0 0 0 0 8 0 0 | 9 25 25 25 100 9 25 25 9 25 25 25 25 25 9 0 25 25 9 0 25 9 | 50 50 50 10 50 50 10 50 50 50 50 50 10 50 50 10 50 50 50 50 50 50 50 50 50 50 50 50 50 | 11 20 20 30 11 10 10 10 10 20 10 20 11 10 20 11 10 20 11 10 10 11 10 10 11 10 10 1 | 12 150 150 210 12 90 90 12 30 30 90 12 120 60 12 30 30 90 12 12 30 30 12 12 12 12 12 12 12 12 12 12 | 13 0 0 13 0 13 0 0 13 0 0 13 0 0 13 0 0 13 0 13 0 13 0 0 13 0 0 0 13 0 0 0 0 0 0 0 0 0 0 0 0 0 | 14 0 0 14 14 0 0 0 0 14 0 0 0 0 0 0 0 0 | 15 0 0 0 15 0 0 0 15 0 0 0 15 0 0 0 15 0 0 0 0 | 3980 Total 7030 5735 0 6435 Total 3530 900 2390 0 0 1630 1715 4225 Total 3635 2044 4685 3315 Total 3165 5540 0 0 5160 Total 4525 3540 8025 9655 395 Total 4500 0 1030 1030 1030 1030 1030 1030 1030 | Zone Average Zone Average |

Mar Points

| CLUBS Points | | VIS | SITS | ZONE AVERAGES | | |
|--------------|---------|---------------|---------|---------------|------|--|
| Kingston | 8120 | Spryfield | 440 | Zone 1 | 1230 | |
| EPCB | 8025 | Aylesford | 270 | Zone 2 | 2140 | |
| Hantsport | 7085 | Cole Harbour | 190 | Zone 3 | 2663 | |
| Barrington | 7030 | Stellarton | 170 | Zone 4 | 1827 | |
| Yarmouth | 6435 | Kingston | 160 | Zone 5 | 4395 | |
| Amherst | 6395 | Truro | 155 | Zone 6 | 4543 | |
| Meteghan | 5735 | EP/CB | 140 | Zone 7 | 1789 | |
| Bedford | 5540 | Arm/Fair/Rock | 120 | Zone 8 | 4800 | |
| Canning | 5435 | Dartmouth | 120 | Zone 9 | 1874 | |
| Wolfville | 5355 | Hantsport | 120 | Zone 10 | 3420 | |
| | TOP TWO | Zone 11 | 2773 | | | |
| 7 0 | 101 177 | | Zone 12 | 3490 | | |
| Zone 8 | | 4800 | | Zone 13 | 1324 | |
| Zone 6 | | 4543 | | Zone 14 | 2654 | |

Canning

Canning Lions Club gearing up for community activities

JOEY FITZPATRICK VALLEY WIRE

ith a capacity of 600, the Canning & District Lions
Hall is a valuable community resource. School fundraisers, safe-graduation activities, Girl Guides meetings and family gatherings are just some of the activities that regularly take place at the hall.

"We're not the largest Lions club in Nova Scotia, but we have the largest hall," says Bill Lyons, vice-president of Canning & District Lions Club. "The hall is here for anybody in the community who wants to use it."

Lyons wants to see additional recreational activities taking place at the hall and has



Susan and Bill Lyons are members of the Canning & District Lions Club. Bill is the club's vice-president. **CONTRIBUTED**

put the call out for donations of crib boards, dart boards and washer toss sets.

"We're sensing that because people have been cocooning in their homes for a long time, they're ready to get out and be active again," he says. "We'd like to put together some tournaments to get people reengaged."

He envisions launching the tournaments as monthly events and then gauging the level of interest. He could even see other communities getting in on the action, combining fun and competition by challenging each other at these activities.

"We could have Kingsport challenge Blomidon, or Glenmont challenge Canard," he says. "This will bring out the community spirit."

With a bar, canteen, kitchen and washrooms, the hall has the facilities to host any type of gathering. The building began life as an apple warehouse and became a Lions hall in the 1970s, Lyons says.

"The Lions back then put in a tremendous amount of effort and funds to make it the hall it is today."

Canning & District Lions Club has recently added six new members, bringing its membership total to 26. Lyons would like to see that number exceed 30.

"Our membership is growing again, so there is more optimism now than there has been in the last three or four years," he says. "As our membership expands, we can take on more activities."

The Canning & District Lions Club awards scholarships annually to graduating students from Northeast Kings Education Centre. As all Lions Clubs do, Lyons says, the club does a lot of work below the radar.

"If someone needs gas money to go for medical treatment, we will help," he says. "We help out on a lot of ways that people don't often see."

Saturday night is bingo night at the Lions hall, and the event is always well attended, with 80 or 90 players showing up each week.

"The bingo is what pays our light bill and allows us to exist," Lyons points out. The club holds its regular meetings at the hall on the second and fourth Tuesday of every month. The club also provides space at no cost to the local food bank.

Lyons has been a Lion for 26 years and has no regrets about the time and energy he has devoted to the cause.

"I've always been involved with the community," he says. "I've been active with different committees and activities with the church, and I do the same with the Lions."

Hubbards



President Lion Willie presents 1st Vice Lion Louella with her 10 year Chevron pin. Congratulations!





On Saturday 30th March we held breakfast with the Easter Bunny. We served over 200 pancakes with scrambled eggs, ham and bunny shaped biscuits with juice, tea and coffee. In keeping with our food security plan we offered admission with a donation at the door option leaving no one excluded.

On Friday 29th March we held a fish fry consisting of pan fried haddock, mashed potatoes and veggies, coleslaw, rolls and dessert. It was a great time. Admission was a donation at the door.







Page 12 NS Lion Mar 2024

Hubbards

We took a night off to kick up our heels at Hatfield Farm. It was a great evening and a fun time!



















Page 13 NS Lion Mar 2024

MARCH Zone 1

Whycocomaugh

Raised money through Tim Horton's Smile Cookie Campaign.

Cabot Trail

Donated money to help a community member for her work in a village and school in Swaziland. Donated money towards the IWK Project.

Beddeck

Donated money to school lunch program at Beddeck Academy.

Zone 2 Canso

Sponsor a Foster Child from Africa. Donated money to school breakfast programs and the Children's Easter Egg Hunt.

St. Peter's
Helped with medical travel expenses. Memorial donation.

Antigonish

Donated left over pancake and sausage breakfast to the Anitgonish Pantry Food Bank.

Zone 3 Springhill

Donated money to LCIF, Diabetes Canada, LCNS and Dog Guides.

Held an Easter Colouring contest.

Amherst

Donated money's to CFTA 107.9 Radio, Cumberland Library, Cumberland Ramblers U15C Gould and to Rylin for expenses to Cuba for Nationals.

Zone 4 Pictou

Donated money to the fundraiser Chezzetcook Lions for the child in need of surgery and Camp Lion Maxwell in memory of 1VDG Lion Karen.

Stellarton

Helped serve at Full Hearts Lunch Program and Blood Service Donor Clinic.

Donation money towards expenses of a university student who is volunteering at a medical clinic in Guatamala.

Zone 5 **Hantsport**

Donated knitted hats to IWK for babies and donated clothing to assist the homeless.

Canning

Helped family with light bill, a community member with eye surgery, helped a community member with special dietary needs.

Donated money to the local youth volleyball team.

Port Williams

Donated money to Port Williams Nutrition for Health at Port Williams Elementary School.

Installed a stainless steel refrigerator at the Community Centre kitchen.

Wolfville

Donation made to help a community member in need. Two donations to IWK.

Zone 6 **Aylesford**

Helped with purchasing medications and food vouchers.

Kingston

Donated money to the Hearing For All project, NS Blind Golf Association and 5 Lions Foundation of Canada Dog Guides Life Memberships.

Assisted a number of community members with medical help, rent, Superstore gift cards.

Berwick

Donated breakfast proceeds to local school breakfast programs.

Zone 7 **Annapolis Royal**

Donated money to the local pool to help revitalize it.

Middleton

Helped 2 families in need with grocery vouchers. Donated money to support the Middleton Arena.

Zone 8 Yarmouth

Held a free supper for 65 community members. Donated money to a university student and to a 106 age Veteran to see the plane he flew in WWII.

Barrington

Donated surplus tables, adult hygiene products and small medical supplies to the local Food Bank. Hosted a puzzle exchange.

Meteghan

Donated money to CSAP for Healthy School Lunch Program. Helped individual with hydro and helped another individual with travel & motel for an appointment.

Zone 9 **Bridgewater**

Maintain the Food Pantry. Assisted with a Family Fun Day.

Shelburne

Helped purchase medical equipment. We have had 5 senior's cribbage, 2 senior's dances and 6 senior's darts.

Zone 10 **Spryfield**

Donated to the Dreams Take Flight.

Armdale Fairview Rockingham

We distributed Rapid COVID-19 kits to various community groups.

Zone 11 **Bedford**

Donated money to NSBGA.

Beaver-Bank Kinsac

Donated money to help community member with power bill.

Sackville

Helped with Feed the Hungry.

Donated money to help a lady with new roof in the community, helped family with medical expenses.

Donated money to Sagewood and cheerleading group...

Zone 12 Cole Harbour

A member helped at Northwood In Touch.

Dartmouth

Assisted with 2 eye exams.

Zone 13 Truro

Helped a family get groceries. Donated money to Camp Pagweak.

Zone 14 Chezzetcook

Provided transportation support to community members.

Donated to local Food Bank.

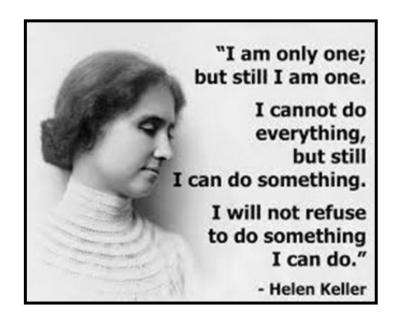
Musquodoboit Harbour

Community assistance for oil.

Musquodoboit Valley

Helped a senior with transportation to medical appointment.

Helped buy hearing aids for a child. Helped community members with electrical bill and oil.



Lawrencetown & District Lion Club

1st Tuesday Supper 6:30pm 3rd Tuesday Business 6:30pm **Location:** Legion Hall (Side Entrance)

Visitation Chair: Lion John 902-584-7226 johndaltonmac@hotmail.com

METEGHAN LIONS CLUB

1st Wednesday Business Meeting

Pres. Omer Comeau Sec. Joyce Comeau 902-645-3050

COLDBROOK & DISTRICT LIONS CLUB



2nd & 4th Wednesday - 7:00 PM Require 48 Hours Notice

Huntington Hayes Recreation Centre

HOME CLUB OF PDG Wayne Little

President: Fred Goucher 902-680-0443

Secretary: Lion Mary MacKinnon secretary@coldbrooklions.com

CANSO LIONS CLUB

1st Wednesday Dinner 6:30pm 3rd Wednesday Business 6:30pm

KL Barry Lumsden 902-366-2396 Sec Lion Catherine DeRabbie 902-366-2721

RIVERPORT & DISTRICT LIONS CLUB

1st Tues - Riverport Community Centre 3rd Tues - Lunenburg Legion No Dinner Meetings President/Zone 9 Chair

Bill Leighton 902-634-1948

Sec Brenda Loucks 902-634-9248

Wheelchair Accessible

HANTSPORT & DISTRICT LIONS CLUB

Business 1st Wed. 7:00pm Regular 3rd Wed. 7:00pm

St. Andrew's Anglican Church Hall

No dinner meetings except special occasions **Secretary** 902-679-3522

Barrington Area Lions Club

Meets 2nd and 4th Wednesday both Dinner Meetings 7:00pm (72hrs notice)



President: Georgina Scott 902-637-3282

Secretary: Greg Waybret 902-745-3208

ST. MARGARET'S BAY LIONS CLUB

1st & 3rd Thursdays Meetings St. Margaret's Centre 7:30 PM 12 Westwood Boulevard President Leonard Bugbee 902-499-1798 Secretary Renauld Smith 902-488-0959 89 Wendybrook Dr.

Tantallon, N.S., B3Z 2K1

Meeting 3rd Tuesday of each month, Sept to Jun

SHEET HARBOUR LIONS

CLUB

183 Pool Road. Sheet

Harbour, NS B0J 3B0

7pm

sheetharbourlionsclub@gmail.com

Port Williams & Dist Lions Club

1st Wed. - Business 7:00pm 3rd Wed. - Supper 7:00pm 72 hrs Notice Required Lions Den - Community Centre 1045 Main St. (Hwy 358)

> **Lion Randy Conrad** 902-698-8695

PICTOU& AREA LIONS CLUB

2nd & 4th Wednesday 7:00 PM **No Dinner Meetings Pictou Community New Horizons** 14 Kempt Rd. Pictou

WHYCOCOMAGH & **AREA LIONS CLUB**

Meetings 1st Wednesday each month 7:00pm Whycocomagh **Education Centre,** 50 Norman McLeod Rd 902-756-2764



Kingston Lions Club

1482 Veterans Lane 902-765-2128

1st Monday Dinner Meeting 6:30pm 3rd Monday BUSINESS Meeting 6:30pm 72 Hours Notice Required

President: Lion Rick Acker 902-765-8485

rfacker@gmail.com

Secretary: Lion Pat Nixon 902-840-1842

klionsclub@eastlink.ca

Home Club of Lion Bob Lyle PCST-PDG-PCC



PCC/PDG Perry Oliver President: Lion Ron Webb

902-865-3798 or 902-223-8278 902-461-0305 or 902-452-9372 rwebb@ops.clarkeroad.com

Secretary: Lion Jan Deveaux



jandeveaux42@gmail.com

Aylesford & District **Lions Club**

2160 Hwy 1, Auburn, NS • 1.902.847.9374 Business Meeting • 2nd & 4th Wednesday Dinner Meeting • 3rd Wednesday 7:00 pm • **72 hours notice**

King Lion Jan Chipman

Secretary Lynda Cuppage 1.902.538.7270

sitation Chair **Danny Herbert**

1.902.847.5319

Wheelchair accessible

Beaver Bank- Kinsac Lions Club

Sackville NS Lions Club

2nd & 4th Monday Meetings 7pm

No Dinner Meetings (Special Occasions Only)

Home Club of PID Jim Sherry

PDG Ralph Williams PDG Bobby Dean

40 Sandy Lake Road, Beaver Bank, NS beaverbankkinsaclions@gmail.com

3rd Tuesday - Business/General Meeting 7pm

President: Brian Britten brianbritten@live.com **Secretary:** Lion Ineke DeGroot 902-865-9778 beaverbankkinsaclions@gmail.com

Bedford Lions Club

LeBrun Centre, 36 Holland Ave., Bedford Phone: 902-835-0862 1st Business & 3rd (Dinner) Thursday - 7 PM



President: John Stoddart, PDG jstoddart@ns.sympatico.ca

Secretary: Gordon McMillan gordmcmillan@eastlink.ca

Truro & District Lions Club 1100 Prince Street

President:

Jim Urquhart 902-893-1813



2nd Friday - Dinner 4th Friday - Meeting 7pm Lion's Den

Secretary: Melanie Wedge 902-890-7994

melanie.trurolion2023@outlook.com

CANNING DISTRICT LIONS CLUB

President Lion Darrell Steele 902-679-9911 Sec. Lion Laurie Lightfoot 902-582-3399 Visitation Lion Brian Stewart 902-692-0921

2nd & 4th Tuesday - 6:30pm 2nd Tuesday Dinner Meeting is Potluck **Canning Lions Hall** 72 hours prior notice

MUSQUODOBIT VALLEY LIONS CLUB

2nd and 4th Wednesday 7:00pm 4th Wednesday Dinner Meeting

72 Hours Notice

Bicentennial Theatre

King Lion Wavne MacEwan 902-384-2727 Secretary Gerry Walker 902-384-2183 gdwalker@ns.sympatico.ca